Design and Analysis of Manuresower

S. Nandhankumar^a, S. Praveen^b, S. Karthick^c, S. Bharathraj^d

^aAssistant Professor, Department of Mechanical Engineering, M. Kumarasamy College of Engineering, Karur, Tamilnadu. E-mail: nandhakumars.mech@mkce.ac.in

^bUG Student, Department of Mechanical Engineering, M. Kumarasamy College of Engineering, Karur, Tamilnadu.

^cUG Student, Department of Mechanical Engineering, M. Kumarasamy College of Engineering, Karur, Tamilnadu.

^dUG Student, Department of Mechanical Engineering, M. Kumarasamy College of Engineering, Karur, Tamilnadu.

Article History: Received: 11 January 2021; Revised: 12 February 2021; Accepted: 27 March 2021; Published online: 10 May 2021

Abstract: The fundamental point of this task is to diminish the manual endeavours of ranchers in spreading excrement or bio - composts and give the most helpful and financially savvy method of spreading fertilizer on ranch fields. Cow excrement is essential for the treatment of the ranch land. Along these lines, to do this there is a feverish cycle. Natural compost is an ecoagreeable bio manure utilized for more contaminated new time. The suitable utilization of excrement for landing is vital for evading land contamination, outside of the water just stays away from the loss of alkali notwithstanding every one of another supplements through compost. Natural cultivating strategies are suitable and adoptable for some kinds of land in a few pieces of India. Utilization of labour for use of natural materials is uneconomical because of high work cost. Consequently, it draws in wide consideration in different pieces of world. This lessens the expense as well as ensures the climate and strength of ranchers.

Keywords: Ranch Fields, High Work Cost, Savvy Method, Cow Excrement.

1. Introduction

Excrement is a characteristic manure. To make fertilizer, deterioration of plants and animal waste is finished by ranchers. The result of this decay is a material wealthy in natural matter which we call excrement. Fertilizer doesn't have a high substance of supplements. All things considered, it offers fruitfulness to the dirt by adding humus (natural part of the dirt). This improves the dirt's actual properties, with better maintenance of dampness and more air circulation. What's more, since excrement is made completely of natural materials it doesn't add to any type of contamination. Truth be told, it lessens squander on the ranch, by deteriorating waste materials to make fertilizer.

Manures are normal or manufactured materials that we add to the dirt to furnish the plants with the supplements they need. They can be natural or inorganic in nature. They work through making plants just as harvests including supplements and furthermore they need for developing toward greatest further pace of speedier than achieved by means of a standard interaction. The science-based composts likewise go about as an insect spray, shielding plants from irritations and creepy crawlies. Composts are financially gainful to ranchers.

Computerization in industry acquiring significance and prominence, since it assists with decreasing expense just as time with expanded efficiency and quality, the mechanization is getting more mainstream in agrarian field also. This came about into a-list offices for rural yield from planting to gathering to capacity. Ranchers generally take at least two harvests in a year. In consecutive editing framework, seedbed is needed to be prepared for the following yield. Land advancement is costlier undertakings in cultivating and fro this farming hardware for example Rotavator is utilized now a days. A rotavator is farming hardware which can do occupation of tilters, plate harrow and leveller. Rotavator annihilates the weeds, stubbles of paddy, sugarcane and Mize crops totally. It saved 30-35% of time and 20-25% in the expense of activity when contrasted with culturing by cultivator.

Objectives

In accordance with problem definition done before, our main objective is design and fabrication of manure spreader machine with the following aspects Manure spreader should address uniformity in spreading of solid manure. High degree of control should be in the hand of tractor operator, especially the amount to be manure spreader. The mechanism used must be simple and efficient. Avoid usage of fossil fuel or external power source of vehicle to operate spreader

2. Literature Review

1. Computer Aided Design and Force Analysis of Rotor Shaft of Rotavator. S.A. Mishra, Prof. A. R. Sahu, Prof.R.D. Thakre

The paper is contemplate different power and stress following up on rotor shaft of standard rotavator which is exposed to transient stacking. The standard models of rotavator, having reformist cutting grouping is considered the examination and investigation. The examination was reached out to different accessible models having distinctive cutting edge course of action. The examination was carried on various papers and recognizes the different powers following up on a Rotor shaft of a rotavator. The places of the force and powers applied are differed by the model considered. The reaction was acquired by thinking about the point of bend and identical weight on the rotor shaft. This paper introduced a procedure for leading transient examination of rotor shaft of a rotavator.

2. Design and Analysis of Rotavator Blades for its Enhanced Performance in Tractor

The plan and improvement of revolving culturing device based on recreation and limited component strategy is finished by utilizing ANSYS programming. The diverse rotational culturing apparatus parts are mathematically compelled with readiness of strong model of sharp edges and reproduction has been finished with genuine field execution rating boundaries alongside limit conditions. The proposed work results are distinguishing adequate resistance in changing the material like EN 8 steel and EN 24 steel. The elements of rotavator sharp edge areas and to rise the existence pattern of the edges for a solid strength. The current calculation working model with culturing cutting edge is examined to new plan change limitations of its math for the most extreme weed evacuation productivity by introducing its examination results from the field execution.

Working

The channel turn is given in two component first Chain drive which is utilized to move divergent haggle of chain drive is given to '3 belt' pulley drive for pivoting transport by ratchet instrument and second single belt pulley is utilized to revolution of stuff box for rotating plate.

As the P.T.O. power is given to instrument all pieces of streetcar starts moving.

Design Modification

The rotavator sharp edge utilized is planned with thickness 6mm so the existence of the edge is low. The plan alterations have finished with the thickness of cutting edge and appeared in fig. Processor and casing have no progressions due to its all the more enough to with sand the heap.

Plan

Plan of processor, outline, and rotavator edge is made with the assistance of Creo4.0 programming and examination work is finished with the assistance of AnsysR3 programming.

Rotating Plate

Pivoting plate is utilized to through excrement in province with greatest 450 RPM with changing the speed as the speed of farm truck or P.T.O. changes. Bevel (Gear Box) is utilized for its level to vertical revolution transmission. Material utilized is M.S. sheet and Laser Cutting and Welding is done to make it. Subsequent to filling streetcar is moved to province as it arrive at the administrator needs to begins the P.T.O Rotation to our instrument.

Divergent wheel is utilized to provide guidance to excrement towards the rotating plate. Turning plate is utilized to through excrement in colony.

Benefits

- Less necessity of cow-fertilizer.
- Can be worked by one person only.
- Less expense than current system.
- We can give cow-fertilizer straightforwardly to plant.
- Labour is cut down.
- Saving on schedule while providing cow-excrement.

- Less force required for process.
- Nourishment level of land increases.
- Can be given on lease and purchase with bunch of farmer.
- One gifted individual can deal with whole process.
- Yield quality increases.
- Profitability builds which makes more profit.

Life

The base existence of the old sharp edge is 67892 S appeared in figure. The base existence of new cutting edge is 86481. Life of the edge ought to be higher since, in such a case that the existence of edge is less expense creation get higher cost of food likewise high.

Sharp Edge

The most extreme pressure in old is the sharp edge is 153.36MPa and least pressure in the old edge is 0.017958MPa it appeared in figure.17. The most extreme pressure in the new sharp edge is 143.57MPa and least pressure in the new cutting edge is 0.001977MPa it is appeared in figure 18 from the same pressure shows the new edges of less stress.

Material Selection

- ALSI-1065
- Cast iron
- Mild steel

Properties of ALSI-1065 Material

Properties of Outline Row 3: ALSI-1065						
	A	В	с	D	Е	
1	Property	Value	Unit	8	Ġγ	
2	🔁 Density	7.85	g cm^-3 💌			
3	🗉 🔀 Isotropic Elasticity					
4	Derive from	Young's Modulus a 💌				
5	Young's Modulus	2E+11	Pa 💌			
6	Poisson's Ratio	0.27				
7	Bulk Modulus	1.4493E+11	Pa			
8	Shear Modulus	7.874E+10	Pa			
9	🖃 🚰 Field Variables					
10	Temperature	Yes 💌				
11	Shear Angle	No				
12	Degradation Factor	No				
13	🔀 Tensile Yield Strength	490	MPa 💌			
14	🔁 Tensile Ultimate Strength	635	MPa 💌			

Properties of Cast TRON

Properties of Outline Row 3: Gray Cast Iron					
	А	В	с	D	Е
1	Property	Value	Unit	8	φŢ
2	🔁 Density	7200	kg m^-3 🔹		
3	Isotropic Secant Coefficient of Thermal Expansion				
6	🖃 🔀 Isotropic Elasticity				
7	Derive from	Young's Modulus an			
8	Young's Modulus	1.1E+11	Pa 💌		
9	Poisson's Ratio	0.28			
10	Bulk Modulus	8.3333E+10	Pa		
11	Shear Modulus	4.2969E+10	Pa		
12	🖃 🔁 Field Variables				
13	Temperature	Yes 💌			
14	Shear Angle	No			
15	Degradation Factor	No			
16	🔁 Tensile Yield Strength	0	Pa 💌		
17	🔁 Compressive Yield Strength	0	Pa 💌		
18	🔁 Tensile Ultimate Strength	2.4E+08	Pa 💌		
19	🔁 Compressive Ultimate Strength	8.2E+08	Pa 💌		

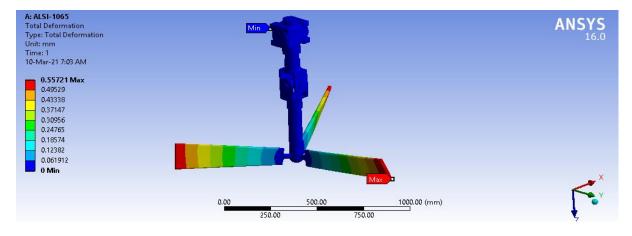
Properties of Mild Steel

Properties of Outline Row 3: mild steel					▼ +⊐ X		
	A	В	с	D	Е		
1	Property	Value	Unit	8	ťρ⊋		
2	🔁 Density	7.87	g cm^-3				
3	Isotropic Elasticity						
4	Derive from	Young's Modulus an 💌					
5	Young's Modulus	2.05E+11	Pa 💌				
6	Poisson's Ratio	0.29					
7	Bulk Modulus	1.627E+11	Pa				
8	Shear Modulus	7.9457E+10	Pa				
9	🖃 🔀 Field Variables						
10	Temperature	Yes 💌					
11	Shear Angle	No					
12	Degradation Factor	No					
13	🔁 Tensile Yield Strength	370	MPa 💌				
14	🔁 Tensile Ultimate Strength	440	MPa 💌				

3. Modeling and Analysis

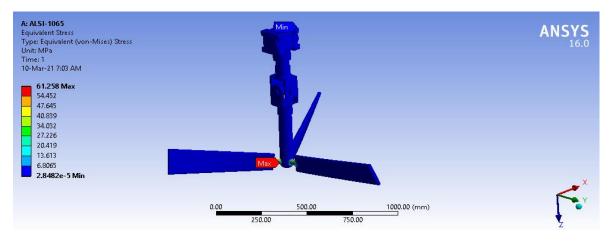
Total Deformation

In processor both the finishes is bolted with the bearing and turning one-way. Burden is acting mostly on the processor edge twisting in the cutting edge is greatest total deformity processor are 0.028664mm, and the base deformity is zero, distortion is less so there have no requirement for the difference in material or measurement.




Stress Distribution

The most extreme pressure in processor is 2.0576MPa and pressure in the processor is 0.0047994MPa it is less so there have no adjustment in processor that's appeared in figure.



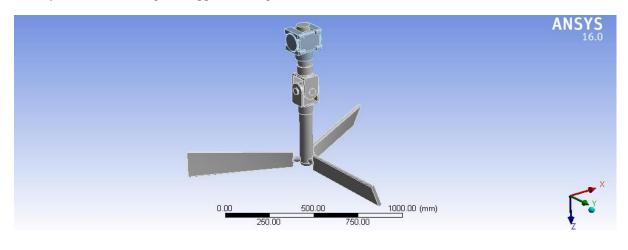
Strain Distribution

Strain is acting in the grinder the maximum strain of grinder 1.5035e-5 and minimum strain 1.0535e-6 the strain is less so there have no change in required for grinder and the strain is shown in figure.



Factor of Safety

Factor of security is taken with ANSYS R2 programming for both new cutting edge and old sharp edge and came about with a base factor of wellbeing is 0.56206 in old edge it appeared in figure. The base factor of security is 5 in the new edge it is appeared in figure.



Calculation

The measurement are taken from the genuine segment and plan adjustments is done in the ansys programming 4.0. Measurements utilized in the cow dung spreader machine.

Primary Examination

The primary examination is done to known the all out deformity, identical strain, comparable pressure in another cutting edge and to contrast and the old edge.

4. Result

Matariala	Total defor	mation(mm)	Stress (Mpa)		Strain		Mass (les)	
Materials	Min	Max	Min	Max	Min	Max	Mass (kg)	
AISI-1065	0	0.55	2.84e-5	61.25	1.52e-10	3.27e-4	86.16	
Cast iron	0	0.96	7.32e-5	57.16	9.72e-10	5.22e-4	79.03	
Mild steel	0	0.54	2.86e-5	61.07	1.41e-10	3.18e-4	86.39	

5. Conclusion

Limited component examination is a viable technique for examination of stress investigation in parts. Rotating turners are essential culturing devices which utilized for taking care of the hardpan issues in the farming grounds. This exploration centers around the material improvement of revolving turners edge with streamlined construction. Results showed that state of cutting edge assumes huge part in the most extreme number of suitable power effort cycles which caused to break of edge. As per the outcomes, cutting edge made of AISI-1065 confronting similarly lower pressure than different materials. It shows that for a similar material the weight dissemination proportion is likewise less when contrasted with others, this claim to have higher factor of security and thus makes it's seriously working life. This paper presents a hypothetical technique for rotating turners plan. The consequences of this examination ought to be confirmed by additional tests on revolving turners as indicated by the outcomes offered in this paper.

References

- 6. Araya K, Gao R. A Non-linear three-dimensional finite element analysis of subsoiler cutting with pressurized air injection. *Journal of Agricultural Engineering Research*. 1995: 61:115-128.
- 7. Bernacki H, Haman J, Kanafojski CZ. *Agricultural machines, theory and construction*. US department of Agriculture and national science foundation, Washington, D.C. 1972.
- 8. Culpin C. Farm Machinery. 10th edition. Granada: Granada Technical Books Press, Spain 1981.
- 9. Godwin RJ, Spoor G. Soil failure with narrow tines. *Journal of Agricultural Engineering Research*. 1977: 22: 213-218.
- 10. Hendrick JG, Gill WR. Rotary tiller design parameters, part III-Ratio of peripheral and forward velocities. *Transactions of the ASAE* 1971c; 14: 679-683.
- 11. Hughes TJR. The finite element method: linear static and dynamic finite element analysis. Dover Publisher. 2000.
- Kosutic S; Ivancan S; Stefanek E (1994). Reduced tillage in production of maize and spring barley in Posavina. Proceedings of the 22nd International Meeting on Agricultural Engineering, Opatija, (Croatia), pp. 371-376.
- 13. Madenci E, Guven I. *The finite element method and applications in engineering using ANSYS.* Springer Publisher. 2007.
- 14. Mouazen AM, Nemenyi M. Finite element analysis of subsoiler cutting in nonhomogeneous sandy loam soil. *Soil and Tillage Research*. 1999: 51:1–15.
- 15. Mollazade Kaveh, Ali Jafari and Ebrahim Ebrahimi (2010). Application of Dynamical Analysis to Choose Best Subsoiler's Shape using ANSYS. *New York Science Journal*, 2010; 3(3), 93-100.
- 16. Reddy J N. An Introduction to the Finite Element Method, McGraw Hill Publications, 1984.
- 17. Saxena A C; Dushyant Singh (2010). Techno Economically Viable Production Package of Rotavator Blade for Entrepreneurs. *Agricultural Engineering Today*, 34(2), 9-11.
- 18. Shen J. Soil-machine interactions. CRC Publisher. 1998.
- 19. Shinde Gopal U; Shyam R. Kajale (2011). Design Optimization in Rotary Tillage Tool System Components by Computer Aided Engineering Analysis. *International Journal of Environmental Science and Development*, 3(3) June, 279-282.

- 20. Srivastava AK, Georing CE, Rohrbach RP. *Engineering Principles of Agricultural Machines*, 2nd edition. Michigan: St. Joseph Press, 2006.
- 21. Topakci M, Celik HK, Yilmaz D, Stress analysis on transmission gears of a rotary tiller using finite element method. *Akendiz Ünivresitesi Ziraat Fakultesi Dergisi*, 2008; 21(2): 155-160.
- 22. Yatsuk, EP, Panov, IM, Efimov, DN, Marchenkoc, OS, Chernenkov AD. *Rotary soil working machines* (*construction, calculation and design*). 1st edition. A merined publishing company. PVT. LTD., New Delhi. 1981.
- 23. Young R, Hanna A. Finite element analysis of plane soil cutting. *Journal of Terra mechanics*. 1977: 14(3): 103-125.