# Image Scheduling using Cloud Energy Data Computational Techniques

# Dharamvir<sup>1</sup>, Dr. Hemanth K S<sup>2</sup>

<sup>1</sup> Research Scholar Department of CSA, REVA UNIVERSITY, Bengaluru,India <sup>2</sup> Associate Professor Department of CSA, REVA UNIVERSITY, Bengaluru, India

Article History: Received: 11 January 2021; Revised: 12 February 2021; Accepted: 27 March 2021; Published online: 10 May 2021

Abstract: In proposed research Paper we are classifying the process of data intensive business and image scheduling through data computational techniques. The process of Image scheduling computing are having an advantage of tracking data from all available image using data computational specification. In such a domain, computing, data stockpiling and image transformation changes into a utility. It is a sensible form of computing which allow image data for optimal cost of processing operations as in task distribution specification. Since, the classification of present industry are increasing the efficiency of computing was not the aim; instead the goal was to facilitate faster computing and cloud image transformation . Thereby, the power consumption of such high performance computing architectures lead to increase of power usages and heat which is accompanied by equal amount of energy. Similarly we are going to develop Image scheduling data transformation to achieve required goals

Keywords : Energy efficiency , Cloud Data Server , Parallel Computing , Computational Data System

## 1. Introduction

As a fact, the cooling frameworks often require more energy usage than that required for the IT data centre (S. Zhang et al. 2013). In IT server farms, to guarantee such elevated level of regular power consumption, readily available is stockpiling, power dissemination along with cooling units. In this way, the utilization of energy is unaccountable to give a quantifiable values corresponding to the workload to process. To gauge this waste of energy, the Green Grid Consortium formed two types of metrics to be deployed i.e, the Power Usage Effectiveness (PUE) and the Data Center Infrastructure Efficiency (DCIE) Together PUE and DCIE represent the level of energy consumed by the IT server farms with respect to the aggregate power utilized by it. As of now, almost 40% of the aggregate electrical energy is aggressively utilized by the IT server farms .Different computational frameworks adding to the energy utilizations of servers are cooling and power circulation frameworks which in turn average around 50% and 25% of aggregate energy utilization. The previous technique, ordinarily alluded to as Dynamic Power Management (DPM) which brings about the vast amount of the external investment or funds because the normal workload usually remains beneath 40% in cloud computing server farms . The second option relates to the Dynamic Voltage and Frequency Scaling (DVFS) technique to facilitate lower power usage by coordinating the comparing attributes of the given workload. Here, we present a learning based method for an energy aware cloud computing framework which streamlines the utilization of power at the cloud server farm while dynamically adjusting the computational workload. A successful dissemination of system activity enhances Quality of Service (QoS) by lessening processing delay. The system is tested and simulated on GreenCloud simulator to give best performance as per need of system .

In particular, the principle commitments of our work are the accompanying: Devise of a scheduler that improves energy proficiency along with load adjusting of system activity in cloud computing server farms. Devise of a conventional model is based on Q-Learning based scheduler for the scheduling and dissemination of processing load on a cloud server farm workload on continuous basis. The procedure of deploying scientific workflow load in the simulation is exponentially conveyed to imitate reasonable scheduling of the clients as in actual workflow setting as shown in Figure 5.1. The presented scheduler uses Q-learning based approach to manage resource allocation based on best configuration for minimal cost. Here, the computational job is divided into several IP bundles and sent over the IT cloud server farm and there it got rearranged based on the configuration set by the scheduler to accommodate three IP parcels having 1500 bytes. When the process reach at the server, the execution of computational job begins. Upon execution, the process returns the results to the end client, which is sent over the server farm and through the central switches. The way of executing job in each section relates itself to the wide-range attributes which dictate the association between the availability of server farm and the end client. To and fro of information is carried out through Transmission Control Protocol (TCP) and is used to dictate sending rate in order to match transmission capacity (stream control) and resolve any clog or connection related information. The underlying conflict among various information streams in the given cloud topology is multiplexed to focus in similar fashion as with rack-switch or a total switch as shown in Figure 2.

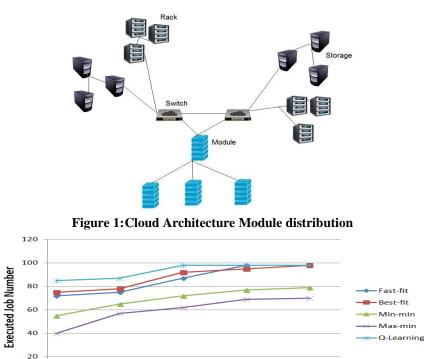




Figure 2: Comparison of the performance data Analysis methods

The energy consumption analysis of the cloud server image transformation with different activities is defined by a comparison of data transformation with different methods and their equivalent values. To use the maximum and minimum scheduler activities to perform image transformations we can transmit the data segments and its co-components. The cloud server farm in the simulation initially used full capacity because no power management was enabled. Using the proposed algorithm for scheduling and power management has resulted in a 78 percent reduction in overall power consumption for the system and its Learning-based schedulers. The Learning based scheduler significantly facilitates a reduction of roughly 37 percent when image administration is activated in switches. It's not common practice to use a scheduler to manage power in switches.

Server farm switches, in general, operate in unison, particularly in the centre and complete systems, to provide a reliable communication network.



### Figure 3: System performance energy saving by the presented algorithm

Figures 2 and 3 shows the data classification system that is used to generate energy-aware scheduling. As seen in Figure 2, various measurements are used to distinguish between the earliest execution before the deadline and the computing work performed on the server. The cost of operation, the time taken by the device minute task is effectively coordinated out of the server farm. Despite what one would anticipate, the proposed strategy limits the postponement of individual jobs with extended deadlines to a minimum of 40-50 milliseconds, which is significantly less than the spread deferral of a device filled with transmission queues.

## 2. Task Allocation using GPU Image Scheduling

Modern multi-core graphics processors Tesla are having highly parallel, fully programmable architectures with up to 230 processor cores and 1 TFLOP peak performance. Since GPUs are difficult to programme, their current applications are usually limited to physics simulation and scientific computing. The GPU's powerful architecture is restricted to its full-fledged use in much other fields. In reality; the best sorting method for GPUs is currently the subject of heated debate. Recent research has been conducted in this area, and as a result, the comparison-based Thrust Merge method has emerged. Later, its sort method emerged, which outperformed the previous sorting method. It does, however, have one drawback.

In this paper, we examine a different sorting method for GPUs that overcomes the drawbacks of sorting methods by operating even with dynamic data flow. It also performs well when it comes to sorting and has a higher memory quality.

Let the state of a task can be explained by two parametric sets i.e., states corresponding to set of each tasks and actions a -1 or +1 required to reduce the overall ranking within the sets of tasks T.

For proper VM-PM process functioning, the overheads incurred during communication along with the job scheduling time need to be reduced. Hence, the transformation of tasks can be achieved using algorithm below:

| Algorithm: Reinforced Learning based Spatial Sorting Algorithm |  |
|--|--|
| Input: An array.   |  |
| <b>Output</b> : Structure of Sorted Array of tasks.            |  |
| Step 1. Divide the array into m array                          |  |
| Step 2. Perform Sub Sort                                       |  |
| Step 3. Perform Local Sort                                     |  |
| <b>Step 4.</b> Perform sorting of all samples                  |  |
| Step 5. Perform Data Relocation:                               |  |
| Step 6. Rep steps 1-5  |  |
| End  |  |

The first step in the algorithm is to split the array n/m. Which are having items each where n/m is the shared memory. The second step is performing the Sub sort. In this step, Sort is performed on distribution of occupied image memory as a cache unit with master Node with system data transformation.

The Initialization steps are as follows:

By using the same history sets for different steps to update history for reinforced learning for the state and activities associated with each mission. The local sort is performed as the third step:

Multiple stacks are chosen, and a p Insertion sort is performed in parallel with the total number of P samples by subdividing the task yields the centroid (C) of the linked dimension (CC). The data relocation is the fifth phase. All P sorted positions of the changed array consisting of Cut sub sort are swapped here. The sixth step is to repeat the previous five steps until all subsorts have been divided into local sort and the sample size has been met.

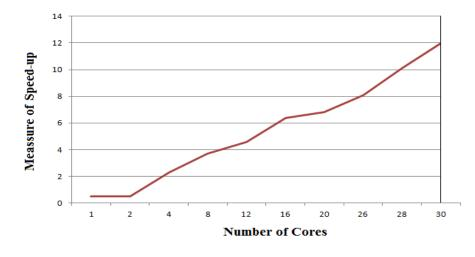
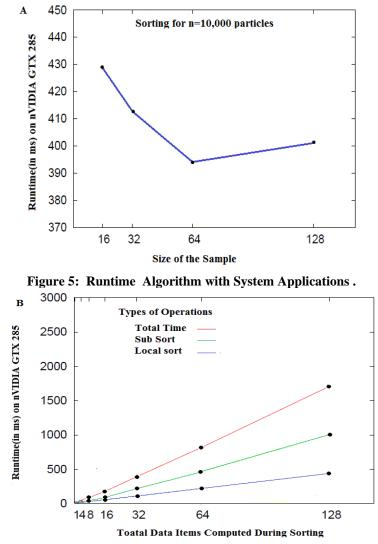
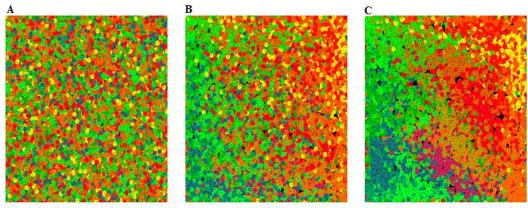


Figure 4: GPU Measurement statuses

The memory mapping is decreased which leads to the allocation of assigned data jobs by rank prioritization. The assigned data source are having 64 bit image transform data identification with minimal data occurred during Grade-I GPU processors. The simulator result of GPU measurement assign multiform data transformation using numbers of cores and its measurement Speed.



**Figure 6: Performance of spatial sorting for three types of operations** 



**Figure 7: Performance of Visualization** 

### 3. Data Transformation and its Applications

Data transformation with visualized effects is having classification ranking to adopt multiple visualization method with minimum efficiency control system. For such linked microprocessors, there is no pre-existing infrastructure. It can be determined by the network to be enforced. End nodes have no limits in MPI networking. Multi-memory hops may be present in node-to-node routes.

There are some points related to cloud computing MPI networking, such as a) Nodes act as processors to forward packets for each other, and b) Node mobility can cause routes to change. Routes are modified based on networking mobility. c) This is a very useful strategy for MPI routing. On the current architecture, a simulation was run to run a costly workload. This job generates a large number of pipelining threads, each of which performs a specific task for the slaves.

When we raise the number of worker threads from 1-6, we see a drastic change in computation and execution time (as shown in Figure 7).

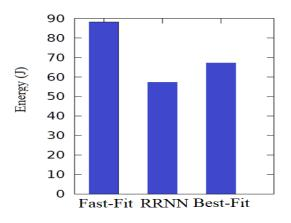


Figure 8: Comparison plot while using different method

The micro benchmarking operations, on the other hand, are carried out using three different protocols. The energy consumption plot in Figure 7 shows that the threading mechanism achieves optimal threading for efficient computation in Bluetooth data stream parallelization. In addition, the performance of the RRNN allowed parallelization shows that it is best suited for cloud infrastructure. The higher consumption of the other process results in significant overheads in workload data streams. Since it necessitates data transformation in order to resolve compatibility issues. For each of the four setups: A total of 100 free instances were generated, each recreating the system's output for 1000 seconds. A single M2M class is considered for each machine event, involving 100 M2M devices. The objective and the actual QoS output are indistinguishable if enough M2M bandwidth is considered. The following is noted in each of the four set-up results. The relative contrast of the two algorithms is shown in Figure 8.

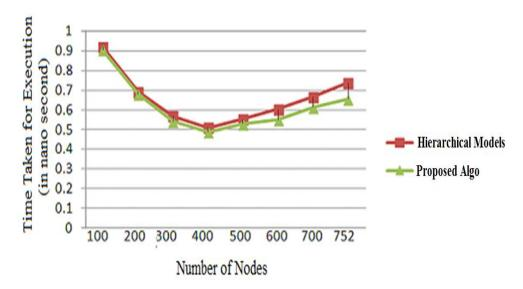


Figure 9: Comparison of the performance of hierarchy based models

### 4. Conclusion

The main goal of this method is to provide a complete Image transformation which will enable to design more new schemes in order to evaluate and improve the transformational workload traffic behavior and distribution on network topologies defined by the user. The presented approach enables generation of procedurally generated hub-spoke topologies for routing mechanism and performs better when put in comparison with other methods such as Locality, Waxman, Barabasi-Albert and hierarchical models. It also takes in consideration of mobility patterns as per the model layout of random walk model in an unidentified networked topology. Hence, we have developed a learning based pipelining in image structural strategy for efficiently employing the resources offered by multi-core architectures embedded system in parallel with the networked devices in the localized area using a custom modelled learning protocol for pipelining and communication between running cores for assigning computing jobs in parallel. However, this idea has been novel in this field of research which restricts the heavy citations of preliminary approach for Image scheduling transformational activity.

### References

- 1. Abhinandan. S, Prasad and Shrisha Rao A., Mechanism Design Approach to Resource Procurement in Cloud Computing IEEE Transactions on Computers (1),(2018) 17-30.
- 2. Abishi Chowdhury and PriyankaTripathi Enhancing Cloud Computing reliability Using Efficient Scheduling by Providing Reliability as a Service International Conference on Parallel, Distributed and Grid Computing (2019)
- Zaharia M, Borthakur D, Sen Sarma J, Elmeleegy K, Shenker S, and Stoica I, Delay Scheduling: A Simple Technique for Achieving Locality and Fairness in Cluster Scheduling, Proc.European Conf. Computer Systems (EuroSys '10), (2010)
- 4. Bila N, Lara E D, Joshi K, Lagar-Cavilla H A, Hiltunen M, and Satyanarayanan M, Jettison: Efficient Idle Desktop Consolidation with Partial VM Migration, Proc. ACM European Conf. Computer Systems (EuroSys '18), (2018).
- Jinzhao Liu, Yaoxue Zhang, Yuezhi Zhou, Member, IEEE, Di Zhang, and HaoLiu., Aggressive Resource Provisioning for Ensuring QoS in Virtualized Environments" IEEE Transactions On Cloud Computing, 1 (1), 2019)
- 6. James M. Kaplan, William Forrest, and Noah Kindle. Revolutionizing DataCenter Energy E\_ciency. Technical report, McKinsey & Company, July 2018.
- 7. Scaling up energy e\_ciency a cross the data center industry: evaluating key drivers and barriers, nrdc, august 2014. http://www.nrdc.org/energy/ files/data-center-efficiency-assessment-IP.pdf.
- 8. Erica Naone. Conjuring clouds. Technology Review, 112(4):54{56, 2019}