Mathematical modelling to maximize OFDMA system using Margin Adaptive Resource Allocation Technique

K.Phani Rama Krishna^{1*}, Habibulla Mohammad²,J Ravindra Babu³,CH Gangadhar⁴

¹Prasad V. Potluri Siddhartha Institute of Technology, Vijayawada.A.P.,INDIA
²Prasad V. Potluri Siddhartha Institute of Technology, Vijayawada.A.P.,INDIA
³Prasad V. Potluri Siddhartha Institute of Technology, Vijayawada.A.P.,INDIA
⁴Prasad V. Potluri Siddhartha Institute of Technology, Vijayawada.A.P.,INDIA
kprkrishna007@gmail.com¹, honeyhabeeb@gmail.com², jrb0009@gmail.com³, gangadharch1111@gmail.com⁴

Article History: Received: 10 January 2021; Revised: 12 February 2021; Accepted: 27 March 2021; Published online: 20 April 2021

Abstract— Multiuser Orthogonal Frequency Division Multiplexing is a digital scheme for encrypting data on multiple carrier frequencies. It permits more number of clients for sharing the OFDM image, each keeping a commonly disjoint arrangement of sub-transporters. Asset portion methods are utilized to improve the complete limit of the framework. In this paper, Full Channel Site Information at the Transmitter (Full CSIT) versatile procedure is proposed. This strategy is utilized to limit the communicate control and furthermore augment the general framework limit. Keywords— Multiuser, OFDM, OFDMA, Full CSIT.

1. Introduction

Image obstruction is the one of the serious issue in information transmission over remote channels. OFDM is an adaptable and data transmission effective adjustment procedure which is utilized to battle ISI, in light of the fact that OFDM frameworks partition a wide-band channel profile into numerous narrowband symmetrical sub channels, each conveying a Quadrature Amplitude Modulation (QAM) image. Henceforth the channel blurring on each sub-transporter is unique, versatile force assignment and balance plan can be utilized for each subtransporter autonomously [1-3]. Wong et al [4] presenting a foreordained arrangement of need boundaries for boost rate reached out to manage the proportionality requirement.

The proportionality imperative is a significant boundary which considers quality

of service (QOS) level separation and adaptable charging instrument. The calculation proposed in [4] is a close to ideal arrangement, yet requires tackling a bunch of nonlinear conditions for power dissemination and thus, is intricate. This presumption brings about direct conditions for power circulation among clients, and subsequently an enormous improvement is gotten.

The next section deals about resource allocation techniques. In Section 3, channel site information at the transmitter. In section 4 proposed schemes are discussed. In section 5 Simulation results present and explained. Conclusions are made in section 6.

2. Resource allocation techniques

This section follows asset portion strategies. Fig 1 shows to the downlink OFDMA framework. When the sub-transporters for every client have been resolved, the base station should advise every client which sub-transporters have been allotted to it. This sub-transporter planning should be communicated to all clients at whatever point the asset distribution changes: Typically, the asset allotment should be performed on the request for the channel soundness time, in spite of the fact that it very well might be performed more often than that if there are a ton of clients viewing for assets.

Vol.12 No.9 (2021),1499-1504

Research Article

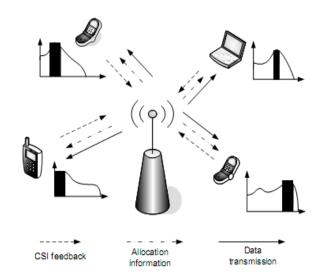


Fig.1. Downlink OFDMA system

The asset designation is typically formed as a compelled improvement issue, to either

(1) limit the all-out send power with a requirement on the client information rate [5] or (2) augment the all out information rate with an imperative on all out communicate power.

K	number of users
L	number of subcarriers
$h_{k,l}$	envelope of channel gain for user k in subcarrier l
$P_{k,l}$	transmit power allocated for user k in subcarrier l
σ^2	AWGN power spectrum density
P _{tot}	total transmit power available at the base station
В	total transmission bandwidth

Table.1.Notations

2.1. Maximum Sum Rate Algorithm

This calculation is ideal if the objective is to get however much information as could be expected through the framework. The downside of the MSR calculation is a couple of clients that are near the base station will be assigned all the framework assets. Allow $P_{k,l}$ to signify client r user k communicate power in sub-carrier l. The sign to-impedance in addition to commotion proportion for client k in sub-transporter l, indicated as $SINR_{k,l}$, can be communicated as

$$\operatorname{SINR}_{k,l} = \frac{P_{k,l}h_{k,l}^2}{\sum\limits_{j=1, j \neq k}^{K} P_{j,l}h_{k,l}^2 + \sigma^2 \frac{B}{L}}$$

The MSR calculation amplifies the accompanying amount:

Research Article

$$\max_{P_{k,l}} \sum_{k=1}^{K} \sum_{l=1}^{L} \frac{B}{L} \log \left(1 + \text{SINR}_{k,l}\right)$$
with the total power constraint $\sum_{k=1}^{K} \sum_{l=1}^{L} P_{k,l} \leq P_{tot}$.

3. Channel site information at the transmitter (csit)

Channel Site Data at the Transmitter (CSIT) can significantly gather channel limit. Enduring rehash flat fading, this benefit comes from the spatial channel examination. Incomprehensible spatial CSIT has been poverty impacted down for clouding headings in ergodic and blackout limits, showing significant limit gains. These increments guarantee gigantic movement in the transmission speed of disposed of plans. To address the channel passing arrangement, we expressly structure an inconceivable CSIT model, by joining a perhaps channel evaluation with the channel examinations. The system licenses pondering the CSIT dependent on the channel basic relationship factor ρ , which is a piece of the deferral and the channel Doppler spread. When $\rho = 1$, the CSIT is unimaginable; when $\rho \rightarrow 0$, the CSIT approaches the genuine channel assessments [6-11].

4. Proposed techniques

Full CSIT technique is proposed.

4.1 FULL CSIT

Sub-transporter designation targets expanding rule. We consider two situations where all clients have a similar objective information rate, $R_{target} = 256$ or 384 kbits/s. The accompanying measurements are accumulated for execution assessment: the level of dismissed clients and the level of dynamic subcarriers. A user is rejected on the off chance that it can't arrive at its objective information rate focus in the time stretch, made out of one time allocation with the proposed technique and iterative water-filling orthogonalization. A sub-carrier is dynamic on the off chance that it is apportioned to a client and if the communicate power on this sub-transporter isn't zero. In the two situations, iterative water-filling prompts an unexpected increment of the level of dismissed clients, though our proposed strategy keeps away from this conduct. The level of dynamic subcarriers likewise diminishes quickly with iterative water-filling when power difference happens. low burden (under 64 clients for each cell), some sub-carriers are latent in light of the fact that all assigned sub-carriers are not important to accomplish the objective information rate, on account of force control. At intermediate load with existing water-filling method and at high load with proposed method, the level of dynamic sub-carriers rejects due to confirmation control that rejects numerous users when their necessary force is excessively high. The user K served by BS is given by

$$\mathbf{y}_{k}^{l} = \sqrt{\rho_{k}^{l}} \mathbf{H}_{b_{k},k}^{l} \mathbf{x}_{k}^{l} + \sum_{\{n \in \Omega_{l}, n \neq k\}} \sqrt{\mu_{b_{n},k}^{l}} \mathbf{H}_{b_{n},k}^{l} \mathbf{x}_{n}^{l} + \mathbf{n}^{l}$$

where

 X_n^{l} & $H^{l}b_{n,k}$ = vector transmitted by the base station b_n to user *n*

 n_1 = additive white Gaussian noise vector $g_{bn.k}$ = channel gain between BS bn and user n, including path loss and shadowing

 $\rho_k^{\ l} = g_{bn,k} P_b / No$ is the signal to noise ratio of user k

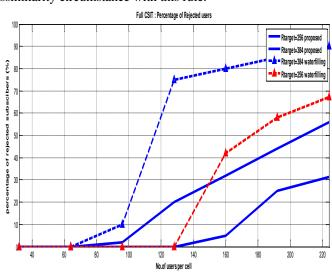
5. Simulation results A. Assumptions

Research Article

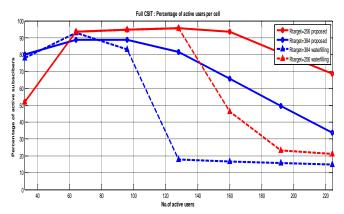
The path-loss okumura-hata model is used, and every cell communicates in OFDMA with Sub-carriers = 256/384 sub-carriers accessible for information transmission, and the band width is 8MHz.

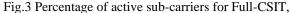
B. Full-CSIT

Here consider two situations where all clients have a similar objective information rate, $R_{target} = 256$ or 384 kbits/s. the level of rejected clients, and the level of dynamic sub-carriers. A client is rejected on the off chance that it can't arrive at its objective information rate R_{target} in the time span. A sub-carrier is dynamic on the off chance that it is designated to a client and if the communicate power on this sub-carrier isn't zero. In the two situations, iterative water-filling prompts a sudden increment of the level of dismissed clients, while our proposed technique evades this conduct (Fig 2). When the power difference happens, the level of dynamic sub-carriers also rejected rapidly with iterative water-filling (Fig. 3 and Fig. 4). At small-load, some sub-carriers are inert in light of the fact that all assigned sub-carriers are not important to accomplish the objective information rate, because of force control. At middle-burden with iterative water-filling and at high-load with proposed strategy, the degree of dynamic sub-transporters rejects taking into account assertion control that dismisses various clients when their vital power is unreasonably high. As an outcome, we can't hypothetically ensure that there won't be any force dissimilarity circumstance with this rule.









Research Article

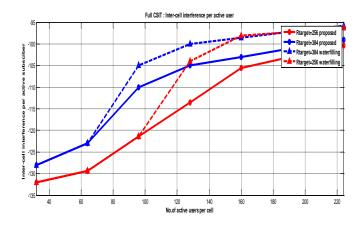


Fig.4: Inter-cell Interference per Active sub-carriers for Full-CSIT.

6. Conclusion

In this work, to determine RA methods and power control in OFDMA for the MA issue in Multi-input and Multi-output, when full-CSIT is free at transmission. An unpleasant consistent description for the power outage probability limit as a part of the SNR and of the p_{out} probability has been obtained. The proposed methods keep an essential separation from power uniqueness conditions at any load

References

- A. Wong I. C., Shen Z., Evans B., and Andrews J., "A low complexity algorithm for proportional resource allocation in OFDMA systems," in Proc.IEEE Workshop on Signal Processing Systems, pp. 1–6, Oct. 2004.
- B. Shen Z., Andrews J., and Evans B., "Optimal power allocation in multiuser OFDM systems," in Proc. IEEE Global Communications Conference, San Francisco, CA, pp. 337–341, Dec. 2003.
- C. Wong C. Y., Cheng R. S., Letaief K. B., and Murch R. D., "Multicarrier OFDM with adaptive subcarrier, bit, and power allocation," IEEE Journal on Selected Areas in Communications, Vol. 17, No. 10, pp. 1747-1758, Oct. 1999.
- D. Wong I. C., Shen Z., Evans B., and Andrews J., "Adaptive resource allocation in multiuser OFDM systems with proportional fairness," IEEE Transactions on Wireless Communications 2000.
- E. G. Li and H. Liu. On the optimality of the OFDMA network. IEEE Communications Letters, 9(5):438–440,May 2005
- F. Y. J. Zhang and K. B. Letaief. Multiuser adaptive subcarrier-and-bit allocation with adaptive cell selection for OFDM systems. IEEE Transactions on Wireless Communications, 3(4):1566–1575, Sep. 2004.
- G. C. Mohanram and S. Bhashyam. A sub-optimal joint subcarrier and power allocation
- H. algorithm for multiuser OFDM. IEEE Communications Letters, 9(8):685–687, Aug. 2005.
- I. J. Chow, J. Tu, and J. Cioffi. A discrete multitone transceiver system for hdsl applications. IEEE Journal on Sel. Areas in Communications, 9(6):895–908, Aug. 1991.
- J. P. Chow, J. Cioffi, and J. Bingham. A practical discrete multitone transceiver loading algorithm for data transmission over spectrally shaped channels. IEEE Trans. on Communications, 43(2/3/4):773– 775, Feb.-Apr. 1995.
- K. R. Cendrillon, M. Moonen, J. Verliden, T. Bostoen, and W. Yu. Optimal multiuser spectrum management for digital subscriber lines. In Proc. IEEE International Conference on Communications, volume 1, pages 1–5, Jun. 2004.
- L. W. Yu, G. Ginis, and J. Cioffi. Distributed multiuser power control for digital subscriber lines. IEEE Journal on Sel. Areas in Communications, 20(5):1105–1115, June 2002

Research Article