## Machine Learning Based Dysfunction Thyroid Cancer Detection with Optimal Analysis

Asma Begum Ma, Monica Tresa Ib, Sandhya Sc, Vidhya Sd, and Vinodhini Ge

a,b
Assistant Professor, K. Ramakrishnan College of Technology, Trichy-621112
c,d,e UG Student, K. Ramakrishnan College of Technology, Trichy-621112

Article History: Received: 10 January 2021; Revised: 12 February 2021; Accepted: 27 March 2021; Published online: 16 April 2021

Abstract: Thyroid infection could be a major cause of arrangement in restorative determination and within the prediction, onset to which it may be a troublesome maxim within the restorative investigates. Thyroid organ is one of the foremost imperative organs in our body. The discharges of thyroid hormones are at fault in controlling the digestion system. This kind of issues may cause cancer with the maladies of the thyroid that discharges thyroid hormones in controlling the rate of body's digestion system. Information cleansing methods were connected to create the information primitive sufficient for performing analytics to appear the chance of patients getting thyroid. The machine learning plays a conclusive part within the prepare of infection expectation and this paper handles the investigation and classification models that are being utilized within the thyroid illness based on the data accumulated from the dataset taken from UCI machine learning store. It is vital to guarantee a conventional information base that can be dug in and utilized as a cross breed demonstrate in fathoming complex learning errand, such as in therapeutic conclusion and prognostic assignments. In this paper, we moreover proposed diverse machine learning procedures and conclusion for the anticipation of thyroid. Machine Learning Calculations Bi-Directional RNN was utilitzed to anticipate the evaluated hazard on a patient's chance of getting thyroid illness.

Keywords: Thyroid Infection, Bi-Direction RNN, UCI repositories, Conventional Information

#### 1. Introduction

Thyroid Illness determination is one of the exceptionally troublesome and dangerous errands, since it needs parts of involvement and information. The conventional ways for determination thyroid infection is doctor's examination or a number of blood tests. Basically errand is to supply malady determination at early stages with higher exactness. Information mining plays a imperative part in restorative field for illness conclusion. It offers parcel of classification methods to foresee the infection precision. Clinics and clinics assembled a expansive sum of understanding information over the a long time. Prevention in health care could be a continuous concern for the specialists and the right symptomatic at the correct time for a understanding is vital, due to the suggested hazard. As of late, the normal therapeutic report can be went with by an additional report given by a choice bolster framework or other progressed conclusion strategies based on indications. Questions such as: "what are the foremost vital components that influence thyroid?", "which is the category of the populace inclined.

Most dull and challenging errand is to supply malady determination at early stage with higher precision within the therapeutic science field. The infection forecast plays an important role in information mining. Information mining could be a prepare of analyzing and extricating covered up data from huge information sets to discover a few designs. These designs are valuable in expectation strategy. Clinics and clinics collect a expansive sum of quiet information over the a long time. This information gives a premise for the investigation of chance components for much illness. There are different sorts of infections anticipated in information mining specifically lung cancer, liver clutter, breast cancer, thyroid malady, diabetics etc. Anticipating thyroid cancer is analyzed in this paper.

## 2. Literature Survey

Tetsuya Ohira; Hiroki Shimura; Fumikazu Hayashi [9] proposed the distinguishing evidence of thyroid cancers amongst youngsters after the Chernobyl atomic manipulate plant mishap moved issues with appreciate to long-time period radiation influences on thyroid most cancers in youngsters encouraged with the aid of using the Fukushima Daiichi atomic manipulate plant mischance in Fukushima, Japan. In this, we don't forget the capability association among ingested measurements inside the thyroid and the threat of making thyroid most cancers as diagnosed with the aid of using ultrasonography on three hundred 473 youngsters and young adults matured 0-18 a long term in Fukushima. The absorbed measurements specified within the display consider indicates the entirety of that from outside presentation which from inside kept radionuclide. The gathered members agreeing to assess ingested dosages in every of fifty-nine areas in Fukushima Prefecture, primarily based totally on the joined together Countries Logical Committee at the Impacts of Nuclear Radiation (UNSCEAR) 2013 report. The 59 regions were alloted to quartiles by dosage. We constrained our examinations to members matured ≥6 a long time since as it were one case of thyroid cancer was watched in members matured ≤5 a long time; 164 299

members were included within the last investigation. Compared with the least dosage quartile, the age- and sexadjusted rate proportions (95% certainty interims) for the low-middle, high-middle and most elevated quartiles were  $2.00 \ (0.84-4.80)$ ,  $1.34 \ (0.50-3.59)$  and  $1.42 \ (0.55-3.67)$  for the 6-14-year-old bunches and  $1.99 \ (0.70-5.70)$ ,  $0.54 \ (0.13-2.31)$  and  $0.51 \ (0.12-2.15)$  for the >15-year-old gather, separately.

Naoto Yukinawa; Shigeyuki Oba; Kikuya Kato; Shin Ishii [2] Multiclass classification is one of the elemental errands in bioinformatics and commonly emerges in most cancers end thinks approximately via way of means of nice expression profiling. There have been several ponders of collecting twofold classifiers to construct a multiclass classifier primarily based totally on one-versus-the-rest (1R), one-versus-one (11), or other coding procedures, in addition to some evaluation ponders among them. However, the considers observed that the best coding relies upon every circumstance. Hence, a contemporary-day issue, which we name the "perfect coding issue," has emerged: how are we able to determine which coding is the correct one in every circumstance? To method this best coding issue, we endorse a unique device for building a multiclass classifier, wherein every twofold classifier to be gathered includes weight esteem to be preferably tuned primarily based totally on the watched information. Despite the reality that there may be no a priori response to the right coding issue, our weight tuning method may be a dependable response to the issue

In clinical hone, an overpowering larger part of biopsied thyroid knobs are generous. In this manner, there's a require for a complementary and noninvasive imaging instrument to supply clinically pertinent symptomatic data almost thyroid knobs to decrease the rate of superfluous biopsies. The objective of this consider was to assess the possibility of utilizing Comb-push Ultrasound Shear Elastography (CUSE) to degree the mechanical properties (i.e., firmness) of thyroid knobs and utilize this information to assist classify knobs as kind or dangerous. CUSE could be a quick and vigorous 2D shear elastography method in which different along the side disseminated acoustic radiation constrain bars are utilized at the same time to create shear waves. Not at all like other shear flexibility imaging modalities, CUSE does not suffer from constrained field of see (FOV) due to shear wave weakening and can give a huge FOV at tall outline rates.

Kiruthika et.al [12], an offer becomes made to categorize and locate most cancers the usage of deep gaining knowledge of techniques like Convolution neural community which offers the clean rationalization approximately the overall performance of detection.

Asma Begum et.al [13], proposed a way to locate coronary heart disorder prediction price the usage of AdaBoost ensemble primarily based device gaining knowledge of classifier set of rules and accomplished the accuracy of approximately 98%.

### 3. Proposed Methodology

The proposed framework gives a capable apparatus to assist specialists to analyze, demonstrate and make sense of complex clinical information over a wide run of restorative applications. One of the major issues in restorative life is setting the conclusion. A lot of applications attempted to assist human specialists, advertising a arrangement. This paper depicts how neural networks can move forward this space. Thyroid issues are the foremost predominant issues these days. In this paper an artificial Bi-Directional RNN with K implies clustering is moved forward approach is created employing a back proliferation calculation in arrange to analyze thyroid cancer issues. It gets a number of variables as input and produces an yield which gives the result of whether a individual has the issue or is solid. It is found that back proliferation calculation is demonstrated to be having tall affectability and specificity. Huge steps may focalize more rapidly, but may moreover exceed the arrangement or (in case the blunder surface is exceptionally unpredictable) go off within the off-base course.

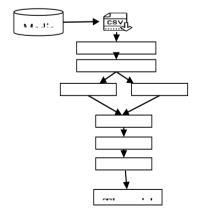


Fig 1 proposed methodology system

In our upgraded framework the dataset are collected inside websites like kaggle and UCI stores. The dataset will be included with numerous trait occurrences to distinguish with. These occurrences are related to the thyroid illness related discharges of the quiet. The first thyroid illness (RNN-thyroid) dataset from UCI machine learning store could be a classification dataset, which is suited for preparing ANNs. It has 3772 preparing occasions and 3428 testing occasions. It has 15 categorical and 6 genuine attributes.

Information procurement has been stuck on because of the approach of gathering, sifting, and cleaning records while lately the records are installed a records distribution middle or every other capability arrangement. The dataset secured framework will be included with the framework to change over the information into CSV (Comma Isolated Values). The dataset will isolated with each column and columns for the classification of qualities framework. This chapter to begin with gives a brief audit of information sources and sorts of factors from the point of see of information mining. Then it presents the foremost common methods of information rollup and accumulation, examining, and apportioning. Discover information mining strategies and procedures counting strategies for information procurement and information integration. Learn how to accumulate from distinctive and sorts of information sources additionally get tips for information conglomeration, rollup, testing and data partitioning from Information Mining. Information securing is the method of measuring physical world conditions and wonders such as power, sound, temperature and weight

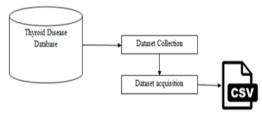


Fig 2. Dataset Input with collection system

Within the machine learning highlight choice is something else called quality determination [6]. It is the strategy of choosing the significant highlights and disentangles the models to get it the users. It is utilized to require shorter preparing time. It is distinctive from highlight extraction. In this thyroid dataset to diminish the measurement utilizing relationship property assessment strategy. It is utilized to compute the connection between each quality. It is work in ranker look strategy. Select the significant qualities that are direct to negative or positive relationship and remove those property values closer to zero. At long last, to require the selected traits the include extraction work is included. Highlight development may be a component that outlines middle highlights from the introductory dataset. The point of usually to construct more proficient highlights for information mining assignment.

In thyroid dataset by including RT3 and Basel metabolic temperature qualities which are utilized to analyze the hypothyroidism and its subtypes in an effective way [7]. Turn around triiodothyronine (RT3) is measured by blood test. The liver can routinely change over the T4 hormone to RT3. It implies 40% of T4 change over into T3 at that point 20% of the T4 change over to RT3 [8]. To calculate the RT3 proportion FT3 and RT3 levels is fundamental. On the off chance that the result of ft3 is littler number implies to duplicate that esteem by 100. On the off chance that the proportion is > 20 implies no issue, something else it makes the RT3 issue.

### K Means Clustering:

K-means is one of the recognized unsupervised learning calculations that fathom the well known clustering issue. The method takes after a straightforward and simple way to classify a given information set through a certain number of clusters (expect k clusters) settled a priori. The most thought is to characterize k centroids, one for each cluster. These centroids ought to be set in a clever way since of diverse area causes distinctive result. So, the way better choice is to put them as much as conceivable distant absent from each other. The next step is to require each point having a place to given information set and relate it to the nearest centroid. When no point is pending, the primary step is completed and an early gather age is done. At this point we got to re-calculate k unused centroids as barycenter of the clusters coming about from the past step. After we have these k unused centroids, a modern official must be done between the same information set focuses and the closest modern centroid. A circle has been produced.

Let  $X = \{x1, x2, x3, \dots, xn\}$  be the set of information focuses and  $V = \{v1, v2, \dots, vc\}$  be the set of centers.

- Step 1: Arbitrarily select c cluster centers.
- Step 2: Calculate the remove between each information point and cluster centers.
- Step 3: Allot the information point to the cluster center whose separate from the cluster center is least of all the other cluster centers..
  - Step 4: Recalculate the modern cluster center utilizing: Where, ci speaks to the number of information focuses.
  - Step 5: Recalculate the remove between each information point and unused gotten cluster centers.
  - Step 6: In case no information point was changed at that point halt, something else rehash from step 3

#### Classification

Numerous classification and relapse issues of building intrigued are as of now illuminated with measurable approaches utilizing the rule of "learning from examples." For a certain show with a given structure induced from the earlier information almost the issue and characterized by a number of parameters, the point is to appraise these parameters precisely and dependably employing a limited sum of preparing information. Here the classification of the information is tends to be make a investigation of the cancer quiet with thyroid issue are totally analyzed and classified with the different modules and era.

#### Bi-Directional RNN:

RNN's give a really rich way of managing with (time) consecutive information that encapsulates relationships between data points that are near within the grouping. Fig. 3 appears a fundamental RNN design with a delay line and unfurled in time for two time steps. In this structure, the input vectors are fed one at a time into the RNN. Rather than employing a settled number of input vectors as drained the MLP and TDNN structures, this engineering can make utilize of all the accessible input data up to the current time outline (i.e., ) to foresee. How much of this data is captured by a specific RNN depends on its structure and the preparing calculation. An outline of the sum of input data utilized for forecast with distinctive sorts of RNN's.

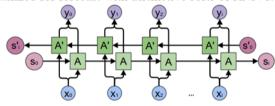


Fig 3 RNN Classification

#### 1) FORWARD PASS

Run all input information for one time cut 1decide all anticipated yields. a) Do forward pass fair for forward states (from T=1 to t=T) and in reverse states (from T=t to T=1), b) Do forward pass for yield neurons.

#### 2) BACKWARD PASS

In reverse PASS Calculate the portion of the objective work subsidiary for the time cut 1utilized within the forward pass. a) Do in reverse pass for yield neurons. b) Do in reverse pass fair for forward states (from T=1 to t=T) and in reverse states (from T=t to T=1).

The cancer cells are known with the dataset at that point the quiet with the thyroid cancer are known and appeared. The cancer anticipated patients with the positive cells are totally recognized and partitioned with the testing portion. Here the preparing portion are overseen with the labeled and unstructured framework. Consequent to applying the preprocessing and arranging methodologies, we endeavor to break down the data outwardly and make sense of the dispersal of qualities as distant as execution and exactness of the show. The cancer expectation framework utilizing machine learning system is done. Our technique gives huge information for both prescient modeling and data recovering with more productively. In this work we utilized a BPNN theory to anticipate patients with thyroid cancer.

## 4. Result and Analysis

As the restorative reports appear genuine thyroid dysfunctions with cancer cell creation among the populace, more influenced being ladies, thyroid classification may be a exceptionally critical subject for analysts in therapeutic science. As number of methods of machine learning are being utilized by different analysts in healthcare segment, so number of distributions in this field are increasing

	Existing System	Proposed System
Accuracy	79.58%	98.72%
TP Rate	0.795	0.987
FP Rate	0.205	0.013
Precision	0.721	0.921

Recall	0.795	0.987
F-Measure	0.690	0.924

Table 1 represents the comparison chart of existing and proposed system

Hence the comparison framework appears indistinguishable components of the existing and proposed framework. This appears the proposed framework gives a great exactness compared with the existing framework.

Accuracy= (TP+TN)/(TP+FP+TN+FN)

True Positive Rate (TPR)=TP/(TP+FN)

False Positive Rate (TPR)=FP/(FP+TN)

Precision=TP/(TP+FP)

(8.4)

Recall=TP/(TP+FN)

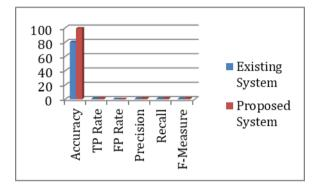


Fig 4 Chart represents the bar graph for comparison of the developed system

This suggests the potential to apply the calculation for expanding cytopathologists' choices. By the joint expectation of TBS and threat from a single yield of the arrange, the proposed system permits the gathering of expectations agreeing to expanding probabilities of threat, utilizing the edges. A great exactness and effectiveness is given with the system.

## 5. Conclusion

In this work, the proposed machine learning calculations have been utilized to anticipate thyroid cancer. In this framework, we have utilized prepared included classification calculations to classify the stages of the cancer with the anticipating esteem. Malady determination plays a imperative part and it is vital for any beat clinician. Thyroid cancer infection is one major illness and forecast is the exceptionally troublesome errand. This demonstrate gives with classification and clustering exactness with less number of highlights compared to other existing created demonstrate. Different part run the show for trait choice had been analyzed and compared. The proposed procedure gives way better accuracy, review and classification precision (98.72%) for the given dataset.

## 6. Future Enhancement

Our future investigate in this course will attempt to propose a novel information mining method that can give way better exactness in wide assortment of malady in comparison to peer accessible methods. In future distant better; a much better ;a higher; a stronger; an improved">a distant better strategy to diagnose thyroid malady clutter can be found out with advancements within the existing methods.

# References

- 1. Agresti, A., 2003. Categorical data analysis. volume 482. John Wiley & Sons.
- 2. Alpaydın, E., Cheplygina, V., Loog, M., Tax, D.M., 2015. Single-vs. multiple-instance classification. Pattern recognition 48, 2831–2838.
- 3. Aschebrook-Kilfoy, B., Schechter, R.B., Shih, Y.C.T., Kaplan, E.L., Chiu, B.C.H., Angelos, P., Grogan, R.H., 2013. The clinical and economic burden of a sustained increase in thyroid cancerincidence. Cancer Epidemiology and PreventionBiomarkers.
- Campanella, G., Hanna, M.G., Geneslaw, L., Miraflor, A., Silva, V.W.K., Busam, K.J., Brogi, E., Reuter, V.E., Klimstra, D.S., Fuchs, T.J., 2019. Clinical-grade computational pathology using weakly supervised deep learning on whole slideimages. Nat. Medicine 25, 1301–1309.
- 5. Casella, G., Berger, R.L., 2002. Statistical Inference. volume 2. Duxbury Pacific Grove, CA.

- 6. Cheplygina, V., de Bruijne, M., Pluim, J.P., 2019.Not-so-supervised: a survey of semi-supervised, multi-instance, and transfer learning in medical image analysis. Med. Image Analysis 54, 280–296.
- 7. Cibas, E.S., Ali, S.Z., 2009. The bethesda system for reporting thyroid cytopathology. American J. of Clinical Pathology 132, 658–665.
- 8. Daskalakis, A., Kostopoulos, S., Spyridonos, P., Glotsos, D., Ravazoula, P., Kardari, M., Kalatzis, I., Cavouras, D., Nikiforidis, G., 2008. Designof a multi-classifier system for discriminating benign from malignant thyroid nodules using routinelyh&e-stained cytological images. Computers in Biology and Medicine 38, 196–203.
- 9. Djuric, U., Zadeh, G., Aldape, K., Diamandis, P.,2017. Precision histology: how deep learning ispoised to revitalize histomorphology for personalized cancer care. NPJ Precis. Oncology 1, 22.
- Dorado-Moreno, M., Gutierrez, P.A., Herv ´as- 'Mart'ınez, C., 2012. Ordinal classification using hybrid artificial neural networks with projection andkernel basis functions, in: Proc. International Conference on Hybrid Artificial Intelligence Systems, Springer. pp. 319–330.
- S.Kiruthika, S.Rahmath Nisha, "Automated Oral Cancer Detection and Classification using very Deep Convolutional Neural Network Algorithm" Test engineering and management, ISSN: 0193-4120 Page No. 20019 – 20027, Volume 83, March - April 2020
- M.Asma Begum, S. Abirami, R. Anandhi, K. Dhivyadharshini and R.Ganga Devi, "Prediction of Heart Disease Using Machine Learning", Bioscience Biotechnology Research Communications Volume 13 No (4) 2020.